Dear customers! We are from Ukraine!





When you purchase licenses of YouControl services, you help maintain access to information for all society.

YouControl is currently one of the few reliable sources of information that contains data from official registers both as at the beginning of the war, contains previously deleted data and has new ones from all available reliable sources. We do our best to support the functionality of our services, ensure data protection and further work with it.

Support Ukrainian business - renew your YouControl license for next year. You are also investing in building our partnerships with you.

Go to payment

ТОВ "НЕМИРІВЛАТІНВЕСТ"

TOVARYSTVO Z OBMEZHENOIU VIDPOVIDALNISTIU "NEMYRIVLATINVEST"

Not in the process of dissolution



Included in the group ?

"Agroprosperis"









Share dossier



Мої нотатки



Foreign economic activities*

Important. These data can be obtained automatically directly to your accounting system. Find out more

Operations with separate jurisdictions



Country	Year of operations	Is on the list of the so-called offshore zones	Is on the list of countries under sanctions	
Cyprus	2014, 2015, 2016, 2017, 2018, 2019, 2020	Included	Not included	~

Exports

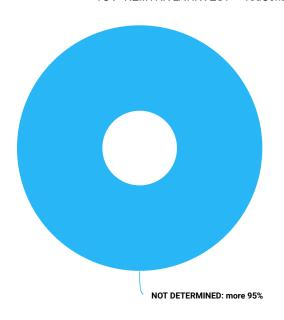


EXPORT REVENUES 400 000 000 300 000 000 200 000 000 100 000 000 -

Geography, export

V

EXPORT REVENUES IN 2021 Y.



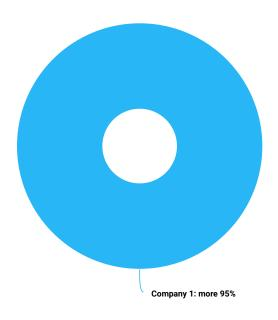
Country	EXPORT REVENUES	Contractors (quantity)	Operations (quantity)
NOT DETERMINED	10 000 000 - 15 000 000	up to 3	3 - 5

TOP-10 contractors, export

~

EXPORT REVENUES BY COMPANIES IN 2021 Y.

20212020201920182017



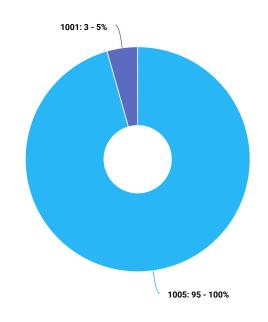
Contractors	EXPORT REVENUES	Operations (quantity)
Company 1 TRADING COUNTRY: NOT DETERMINED	10 000 000 - 15 000 000	3 - 5

Categories of goods, export

~

EXPORT REVENUES IN 2021 Y.

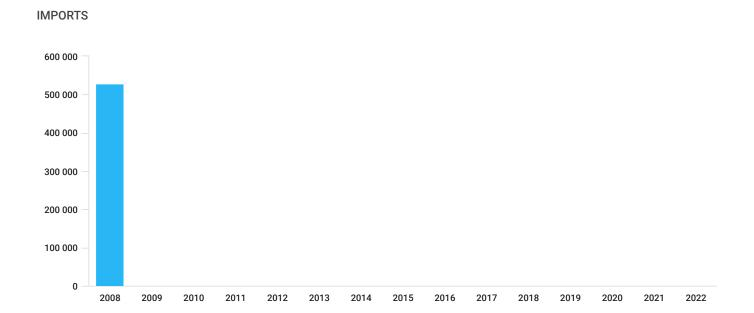
2021 2020 2019 2018 2017

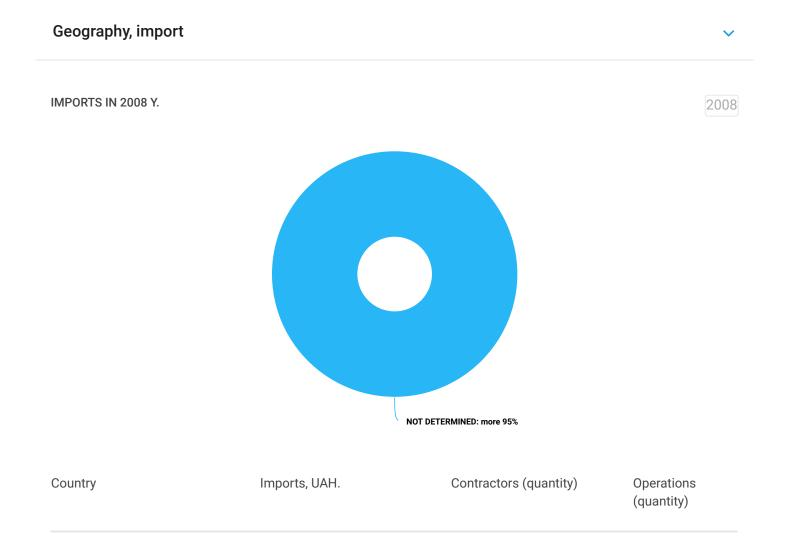


Ukrainian classification of commodities involved in FEA	Description	EXPORT REVENUES, UAH.
1005	Maize (corn)	10 000 000 - 15 000 000
1001	Wheat and meslin	550 000 - 600 000

Imports



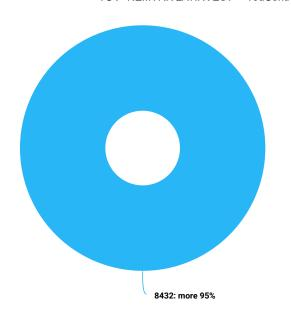




Country	Imports, UAH.	Contractors (quantity)	Operations (quantity)
NOT DETERMINED	500 000 - 550 000	up to 3	up to 3
TOP-10 contractors, imր	port		~
MPORTS BY COMPANIES IN 20	08 Y.		2008
		Company 1: more 95%	
Contractors		Company 1: more 95% Imports, UAH.	Operations (quantity)
Contractors Company 1 FRADING COUNTRY: NOT DETER	RMINED		

IMPORTS IN 2008 Y.

2008

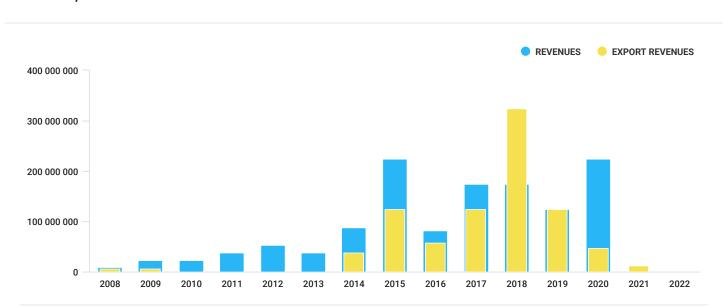


Ukrainian Description Imports, UAH.

classification of commodities involved in FEA

Agricultural, horticultural or forestry machinery for soil preparation or cultivation; lawn or sports-ground rollers

Income, UAH



This analytical indicator shows the share of funds earned as a result of carrying out foreign economic activity in the revenues.

This diagram shows the level of contractor's dependence on the economic situation in the country and risks associated with the termination of export and import operations.

* Note for users!

Analytical information of the "Foreign economic activity" section of the YOUCONTROL System is only advisory. The formation of this data, the streamlining and arrangement of its components, as well as the construction of functional links between it and/or databases (compilations) created on its basis, and/or other data is the result of the work of the special software.

Analytical information of the "Foreign economic activity" section does not replace the existing official information, does not establish any facts or circumstances of legal significance, and cannot be used as expert, auditing, and other official conclusions.

The use of this data by any persons for making managerial, legal, financial, organizational, and any other decisions, actions (or inaction) is carried out by them solely at its discretion, and YOUCONTROL LLC is not responsible for their consequences.